GF Oil & Gas

PanaFlow[™] XMT1000

Panametrics Liquid Flow Ultrasonic Transmitter

The XMT1000 is a new, cost-effective ultrasonic flow transmitter that builds on Panametrics flow expertise and on years of reliable performance from its XMT868i predecessor. It offers state-of-the-art flow measurement capability in a rugged, locally-mounted or remotemounted transmitter certified for use in hazardous areas. It brings a new level of performance with improved accuracy, configurable inputs and outputs, and multiple ultrasonic transducer path options.

Liquid Flow Measurements for a Wide **Range of Applications**

- Hydrocarbon liquids
- Water & wastewater
- Crude oil
- Distilled water
- Hot/chilled water
- Lubricating oil • Diesel fuel oil
- Chemicals
- Solvents
- Beverages
- Liquified natural gas (LNG)

Non-Intrusive, Reliable, and Accurate Flow Measurement

The PanaFlow XMT1000 comes from a long line of proven ultrasonic flow meters from Panametrics. It shares all the advantages of ultrasonic flow measurment: no moving parts to wear, no filters or strainers, no maintenance requirement, no pressure drop, and no drifting or required periodic calibration.



Its on-board digital signal processor (DSP) provides proprietary digital signal coding and correlation detection routines, automatic adjustment to changing fluid properties, and dynamicallyconfigured operating software to simplify programming.

The XMT1000 offers:

- Improved accuracy of 0.3% of reading
- One, two or three-channel operation
- Four configurable inputs/outputs for analog or digital communication
- Suitability for a wide range of pipe sizes and materials



Improved Programming Capability

The XMT1000 introduces a magnetic six-button keypad to allow safe programming and diagnostics verification in your hazardous (classified) location. There is no need to open the case to use a PC to program, eliminating the cost and time associated with obtaining hot work permits, and there is no need for an additional handheld programmer. Just touch the glass of the XMT1000 with the magnetic wand to change any parameter setting.

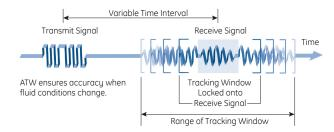
If you prefer your PC interface, the PanaFlow XMT1000 comes standard with MODBUS RS485 connectivity, providing full access to the meter's diagnostics and programming using Vitality™ software. Vitality also provides continuous logging capability of up to 10,000 points with 26 parameters logged per point.

Multi-Channel, Multi-Path Options Reduce Costs and Improve Performance

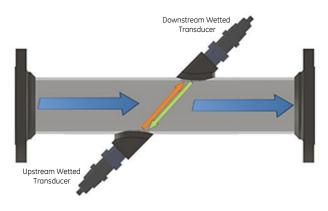
The XMT1000 may be configured as a one-channel, two-channel or three-channel meter for measurement flexibility. It also offers one, two or three ultrasonic transducer paths. A single path can provide cost effective flow measurement while multiple paths improve flow measurement accuracy and repeatability and add redundancy.

Automatically Adjusts to Changing Fluid Properties

Standard in all PanaFlow XMT1000 transmitters, our unique Automatic Tracking Window™ (ATW™) feature ensures accurate flow measurements even when fluid properties are unknown or changing. ATW dynamically sweeps the receiver window whenever the sound speed of the fluid changes. This powerful feature lets you measure flow when the fluid sound speed is unknown, or is changing.



PanaFlow XMT1000 Flow Transmitter Uses Transit-Time Flow Measurement Technique



The transit time flow measurement method utilizes two transducers to serve as both ultrasonic signal generators and receivers. When mounted on a pipe, they are in acoustic communication with each other. In operation, each transducer functions as a transmitter, generating a certain number of acoustic pulses, and then as a receiver for an identical number of pulses. The time interval between transmission and reception of the ultrasonic signals is measured in both directions. When the liquid in the pipe is not flowing, the transit-time downstream equals the transit-time upstream. When the liquid is flowing, the transit-time downstream is less than the transit-time upstream.

The difference between the downstream and upstream transit times is proportional to the velocity of the flowing liquid, and its sign indicates the direction of flow.

Wetted Transducers

The XMT1000 can be used with a variety of wetted systems including the PanaFlow system. The PanaFlow system offers a fully integrated flow meter solution that includes the XMT1000 electronics, flow cell, and transducers, which simplifies installation.

The PanaFlow XMT1000 can be used with other PanaFlow systems or may be configured as a custom meter solution with wetted transducers to meet specific application needs.

XMT1000 Specifications

Operation and Performance

Fluid Types

Acoustically conductive fluids, including most clean liquids, and many liquids with entrained solids or gas bubbles. Maximum void fraction depends on transducer, interrogation carrier frequency, path length and pipe configuration.

Transducer Types

All liquid wetted transducers

Pipe Sizes

Standard: 1 in. to 76 in. (25 mm to 1930 mm) Optional: >76 in. (1930 mm), consult factory

Data Logging

Storage standard on meter, up to 10,000 flow data points with up to 26 parameters per data point

Measurement Parameters

Volumetric Flow, Mass Flow, Flow Velocity and Totalized Flow

Flow Accuracy (Velocity)

Up to $\pm 0.3\%$ of reading (achievable when supplied with a complete flow meter system and process calibration). Accuracy depends on pipe size, installation and number of measurement paths.

Specifications assume a fully developed, symmetrical flow profile (typically 10 pipe diameters upstream and 5 pipe diameters downstream of straight pipe run) and flow velocity greater than 1 ft/s (0.3 m/s).

Repeatability

±0.1% to 0.3% of reading

Range (Bidirectional) -40 to 40 ft/s (-12.2 to 12.2 m/s)

Meter Turndown

400:1

Electronics

Enclosure

Epoxy-coated aluminum or stainless steel

Dimensions (Standard)

- Weight: 10 lb (4.5 kg)
- Size (D x H x W): 8.40 in. x 6.42 in. x 5.87 in. (213.4 mm x 163.1 mm x 149.1 mm)

Channels

One, two or three-channel options

Display

128 x 64 mono-color LCD display, configurable for single or dual measurement parameters

Keypad

Built-in magnetic, six-button, lockable keypad

Standard Inputs/Outputs

- One 4 to 20 mA isolated output, 600 Ω maximum load
- One additional output, may be configured as either a pulse or frequency output.

Digital Interfaces

Standard: RS485/Modbus[®] Optional: HART[®] 7.0 protocol, with 4 dynamic variables, includes one additional 4 to 20 mA analog output Optional: Foundation Fieldbus[®] FISCO, LAS capable with 5 AI blocks and a PID block

Power Supplies

Universal 100-240 VAC 50/60 Hz ±10% or 12 to 28 VDC

Power Consumption

15W maximum, Typically <7W Inrush current: 25 A maximum @ 100 μs 15 A maximum @ 1 ms

Temperature Range

Operating: -40°F to 140°F (-40°C to +60°C) *Storage:* -67°F to 167°F (-55°C to 75°C)

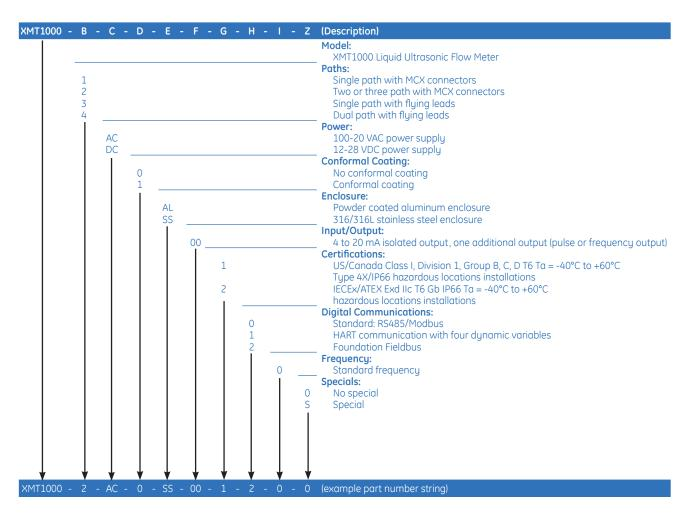
Optional PC Software

Vitality™ PC Software for added functionality

Certifications

- US/CAN: Class I, Division 1, Groups B, C, D; Class I, Zone 1, Ex d IIC T6; Class I, Division 2, Groups A, B, C, D; Class I, Zone 2, Ex nA IIC
- ATEX/IECEx: Ex d IIC T6 FISCO outputs (pending) Ta = -40°C to +60°C, Type 4X

PanaFlow XMT1000 Part Number





www.gemeasurement.com

© 2017 General Electric Company. All Rights Reserved. Specifications are subject to change without notice. GE is a registered trademark of General Electric Company. Other company or product names mentioned in this document may be trademarks or registered trademarks of their respective companies, which are not affiliated with GE.